## 2021-2022 Annual Report

# **Diller-Odell Public Schools**



## Striving for Successful 21st Century Learners

#### PURPOSE OF THIS REPORT

The 2021-2022 Annual Report is submitted to the patrons of Diller-Odell Public Schools in accordance with the accreditation rules set forth by the Nebraska Department of Education. The annual report provides patrons with information regarding our school demographics, student achievement, and financial information. This report highlights some of the challenges and accomplishments in our district.

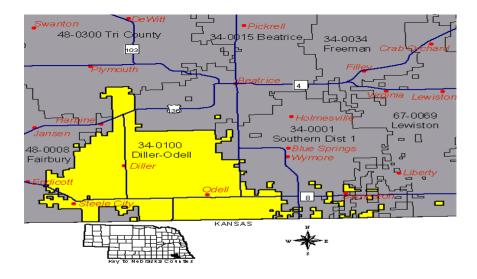
## **NEBRASKA EDUCATION PROFILE**

More information about Diller-Odell Public Schools 2021-2022 academic year can be found on the Nebraska Education Profile at <u>http://nep.education.ne.gov</u>.

- 1) Select a School or District.
- 2) Scroll down to **Diller-Odell Public Schools** in the **District Name** box.
- 3) Click on **DILLER-ODELL PUBLIC SCHOOLS**.
- 4) Informational choices are on the top and right tabs of the page.

#### **DESCRIPTION OF THE DISTRICT** -

Diller-Odell Public Schools is a consolidated district organized on April 2, 2000. The Diller and Odell communities are twelve miles apart and the district covers approximately 170 square miles in southern Gage and Jefferson Counties. Community members are dedicated to a quality education for their children. Twice patrons approved a levy override. Nearly 75% of receipts come from local taxes, and nearly 70% of the budget is appropriated for instructional use.



## **DILLER-ODELL PUBLIC SCHOOLS**

## - DISTRICT MISSION STATEMENT -

Empowering the Griffin Community to achieve life-long success in the world.

### **BOARD OF EDUCATION**

Angie Clifford Dusty Duis Adam Engelman Paul Kostal Kolin Kotas Toni Landenberger

#### SCHOOL IMPROVEMENT GOALS -

- All students will improve proficiency in reading comprehension.
- All students will improve their writing skills by implementing writing across the curriculum.

### **BELIEF STATEMENTS**

- Students will show responsibility, self-control, and good citizenship, while recognizing and respecting diversity among people and ideas.
- Students will become lifelong learners, positive contributors to society, and problem solvers in an ever-changing world.
- Students will believe in their abilities, recognize their accomplishments, learn from their experiences, and continue to set new goals.
- Students will effectively exhibit cooperation and competitiveness in group settings.

## **CERTIFIED STAFF**

Faculty	Education	ion Years			
Members	Level	Experience	Position		
Mike Meyerle	Ed.S.	32	Superintendent		
Matt Mezger	M.A.	17	PK-12 Principal		
Rita Becker	M.A.	19	Guidance Counselor		
Abigail Kostal	M.A.	7	Preschool		
Patty Heble	B.A.	25	Kindergarten Teacher		
Jeanne Skidmore	B.A.	33	First Grade Teacher		
Janel Hynek	B.A.	26	Second Grade Teacher		
Emmie Noyd	B.A	2	Third Grade Teacher		
Helen Swanson	B.A.	23	Fourth Grade Teacher		
Reba Hestermann	M.A.	7	Fifth Grade Teacher		
Dylan Hinrichs	B.A.	4	Sixth Grade Teacher		
Michelle Weyer	M.A.	9	K-6 Special Education Teacher		
Stacy Hennerberg	B.A.	30	Elementary Reading/Math Interventions		
John Denner	B.A.	28	Title Teacher		
Garrett Easely	B.A.	3	K-12 Band/Vocal Teacher		
Jordie Theye	B.A.	5	Media Specialist		
Chris Schluter	M.A.	11	Health/P.E. Teacher		
Amy Coufal	M.A.	22	School Improvement/Technology		
Terry Arnold	M.A.	28	7-12 Science Teacher		
Devin Garcia	B.A.	9	7-12 Science Teacher		
John Mohr	B.A.	25	7-12 Social Studies Teacher		
Corinna Oberembt	M.A.	11	7-12 Social Studies Teacher		
Eric McMurray	B.A.	32	7-12 Mathematics Teacher/AD		
Deena Day	M.A.	28	7-12 Mathematics Teacher		
Jacki Smith	B.A.	22	7-12 Special Education Teacher		
Pam Kostal	M.A.	9	9-12 English Teacher		
Justin Larsen	B.A.	16	7-8 English Teacher		
Brooke Lienemann	B.A.	2	K-12 Art Teacher		
Craig Lister	M.A.	38	Agriculture Education Teacher		
Lisa Bohling	B.A.	37	7-12 Business Teacher		

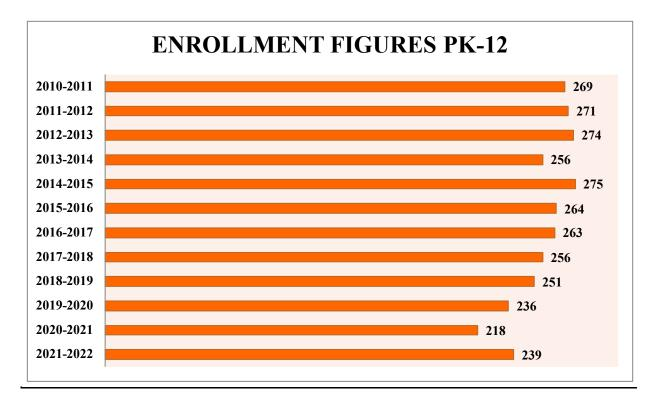
Abbreviation	Degree
B.A.	Bachelor's Degree
M.A.	Master's Degree
Ed.S.	Education Specialist
Ed.D.	Doctor of Education

## **CLASSIFIED STAFF**

Faculty Members	Position					
Andrea Humphreys	Clerical Staff					
Renee Hroch	Clerical Staff					
Dawn Ebeling	Clerical Staff					
Susan Lawton	Paraprofessional					
Marica Duerksen	Paraprofessional					
Cindy Stohs	Paraprofessional/Bus Driver					
Hannah Oberembt	Paraprofessional					
Josie Vitosh	Paraprofessional					
Kristie Sutton	Paraprofessional					
Shannon Novotny	Paraprofessional					
Joyce Carpenter	Custodian					
Joyce Kostal	Custodian					
Keith Craig	Custodian					
Jennifer Wendland	Cook					
Phyllis Leseberg	Cook					
Heather Rupprecht	Cook					
Cathy Bures	Cook					
George Rempel	Bus Driver					
Marlene Wolken	Bus Driver					
Bill Behrends	Bus Driver					
Rick Wallinger	Bus Driver					
Carol Clark	Bus Driver					
Stephanie Meyerle	Small Vehicle Driver					
Brittney Kotas	School Nurse					

Compiled on October 22, 2021								
Grade	Male	Female	Total					
РК	6	4	12					
K	9	7	18					
1	11	7	17					
2	6	10	18					
3	7	7	20					
4	12	10	15					
5	4	9	23					
6	11	7	14					
<b>Elementary School</b>	66	61	137					
7	8	9	18					
8	9	10	19					
9	11	6	19					
10	5	6	19					
11	6	9	12					
12	7	5	15					
Jr./Sr. High School	46	45	102					
District	112	106	239					

## **ENROLLMENT FIGURES**



#### 2021-2022 BUDGET INFORMATION -

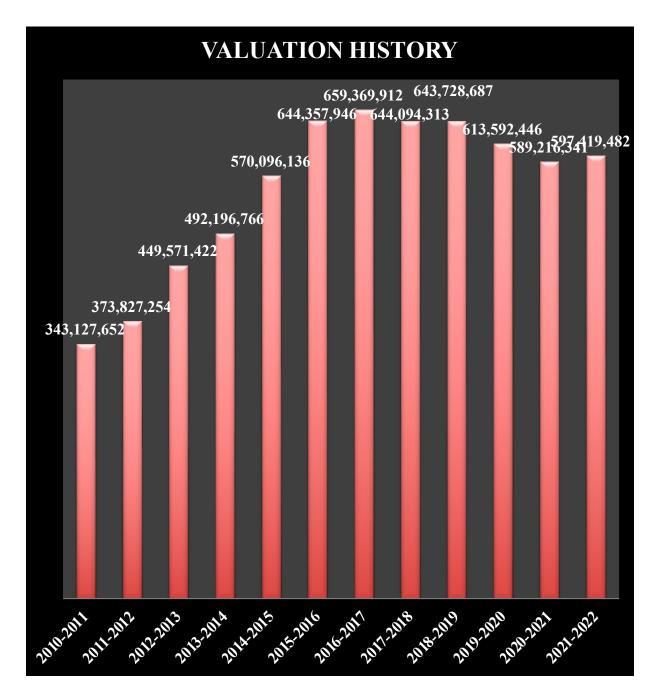
Diller-Odell Public Schools continues to have a low mill levy, while operating a fiscally responsible budget with little state aid. The Diller-Odell Public Schools tax requirement for the 2021-2022 school year was \$4,449,110. The 2021 valuation of \$597,419,482 increased \$8,203,141 over the 2020 valuation of \$589,216,341.

	2010- 2011	2011- 2012	2012- 2013	2013- 2014	2014- 2015	2015- 2016	2016- 2017	2017- 2018	2018- 2019	2019- 2020	2020- 2021	2021- 2022
General	.7863	.7835	.6875	.6856	.6149	.5707	.5662	.5785	.5621	.5909	.6128	.6179
Special Building	.0022	.0020	.0674	.0640	.0797	.0705	.0597	.0611	.1176	.1234	.1285	.1268
Total	.7885	.7856	.7549	.7496	.6946	.6412	.6259	.6396	.6797	.7143	.7413	.7447

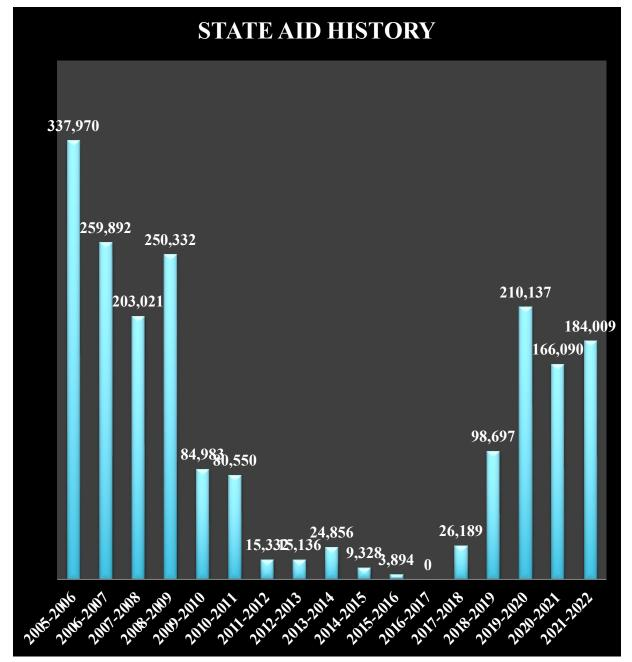
### **LEVY COMPARISON INFORMATION**



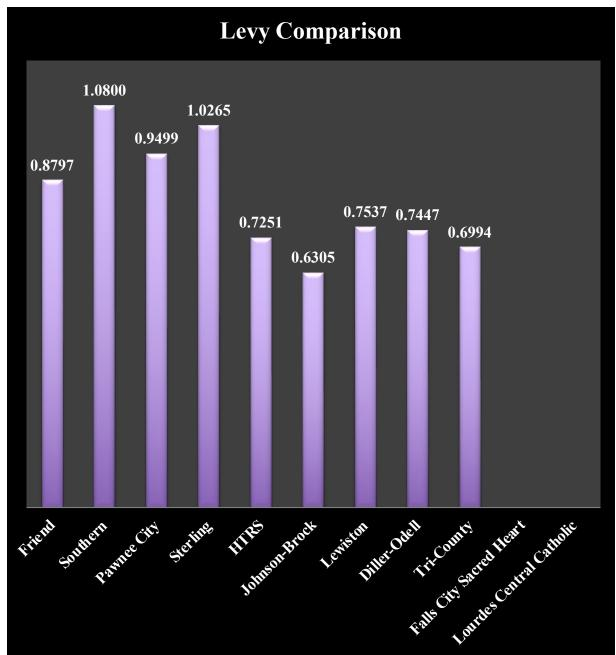
2021 VALUATIONS							
County	2021						
Gage County	\$332,483,585						
Jefferson County	\$264,329,862						
Pawnee County	\$606,035						
Total	\$597,419,482						



## 2021 VALUATIONS



## **DILLER-ODELL PUBLIC SCHOOLS STATE AID HISTORY**



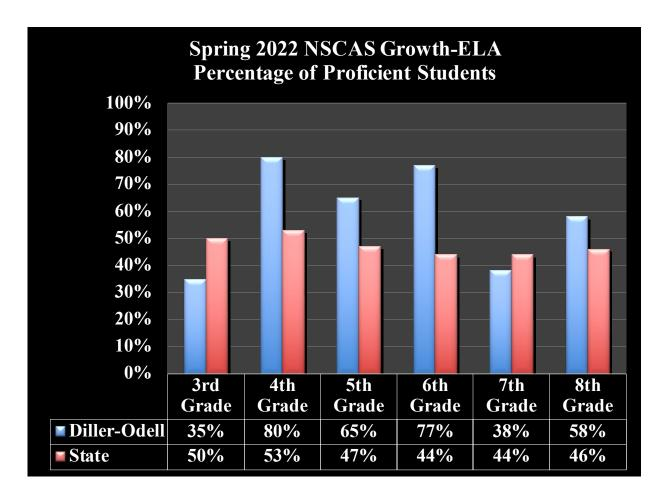
## PIONEER CONFERENCE LEVY COMPARISON

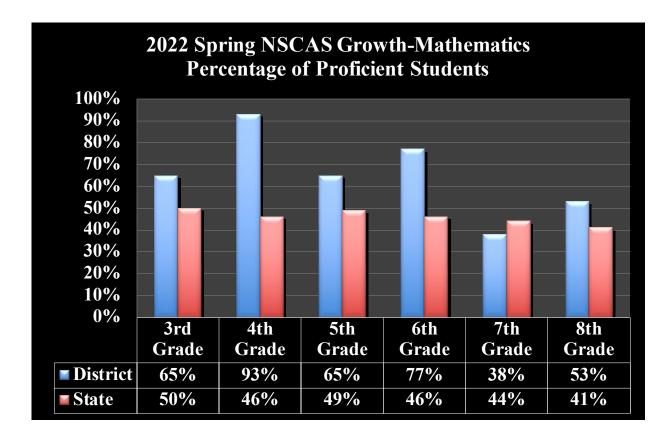
**\*Please Note:** Falls City Sacred Heart and Lourdes Central Catholic are parochial schools (Parochial schools require students/families to pay tuition to receive a formal education).

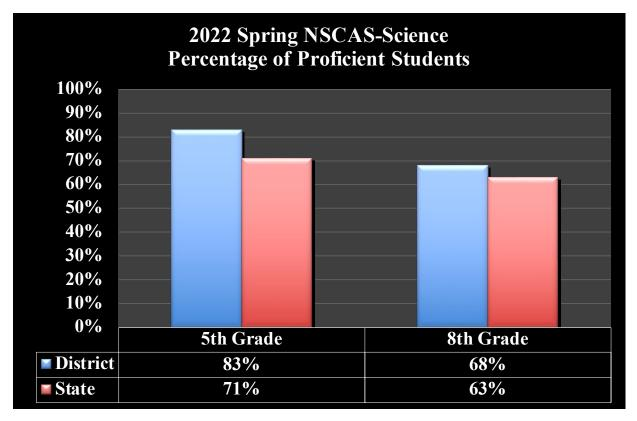
	2021 FIONEER CONFERENCE VALUATIONS								
Friend	Southern	PC	Sterling	HTRS					
\$452,394,718	\$389,288,539	\$342,245,927	\$325,206,231	\$782,054,506					
JB	Lewiston	DO	ТС						
\$455,486,247	\$446,227,133	\$597,419,482	\$851,411,529						

## NEBRASKA STUDENT-CENTERED ASSESSMENT SYSTEM (NSCAS)

The Nebraska Student-Centered Assessment System (NSCAS) is the new statewide assessment system, which follows Nebraska's initiatives to prepare students for success in postsecondary education, career and civic life. NSCAS General assessments are given in English Language Arts (ELA) and Mathematics annually in grades 3-8 and in Science annually in grades 5 and 8. However, in 2021 the NSCAS Science test was a pilot test based on the 2017 Science Standards, so assessment data is not available for Science from the Spring of 2021. All third year cohort students (typically juniors) at Diller-Odell began taking the ACT in 2017.



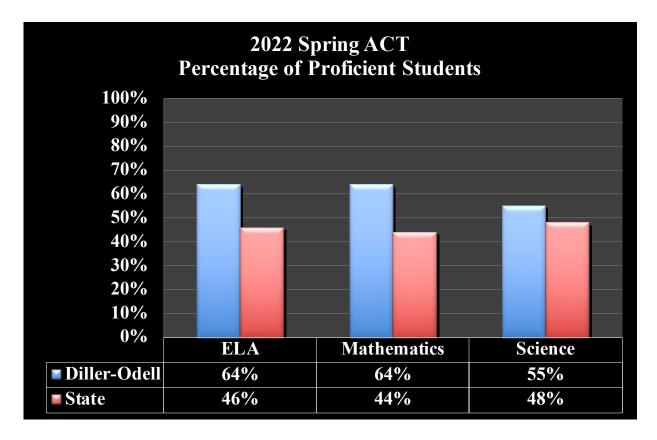




		2014	2015	2016	2017	2018	2019	2020*	2021	2022
English	District	24.9	19.5	26.0	18.8	21.6	21.7	21.4	18.1	17.2
_	State	21.3	21.1	20.9	18.4	18.4	18.4	18.5	17.8	17.7
Mathematics	District	24.4	21.7	25.4	21.6	22.0	23.9	19.7	18.3	18.5
	State	21.1	21.0	20.8	19.4	19.3	19.3	19.2	18.0	18.6
Reading	District	23.1	20.8	25.5	18.6	20.5	21.7	22.8	18.2	17.8
	State	22.0	21.9	21.8	19.5	19.5	19.5	20.1	19.1	18.9
Science	District	22.7	22.2	26.0	20.7	22.2	21.1	22.4	19.2	19.4
	State	21.7	21.6	21.5	19.5	19.7	19.5	19.8	18.3	19.0
Composite	District	23.7	21.2	25.9	20.0	21.8	22.1	21.8	18.6	18.3
	State	21.7	21.5	21.4	19.3	19.4	19.3	19.5	18.8	18.6

## NSCAS AMERICAN COLLEGE TESTING (ACT)

\*ACT administered in the Spring of 2020 due to COVID closure in the Spring



Please feel free to contact me with any questions that you might have regarding the 2021-2022 Annual Report.

Mike Meyerle, Superintendent